

METROPOLITAN LIFESTYLE On the banks of the 'River of Life'



ICONIC Landmark

Connected to 2 rail stations. Direct Access to the Federal Highway (Future Link Bridge).

No more crazy commutes and frustrating hours in traffic. At The Riv @ Riveria City, you are at the epicentre of Kuala Lumpur's modern public transportation hub. You are mere minutes' walk away from KL Sentral with links to the airports, railway lines, commuter trains and LRT. A covered walkway from Riveria City to the Tun Sambanthan Monorail Station and a direct access (Future Link Bridge) from Jalan Syed Putra (Federal Highway) leading to Riveria City.





300M

to KL Sentral Transportation Hub

Easy access to rail links that connects to the city, airport and all over Malaysia.



DIRECT ACCESS

from Federal Highway (Future Link Bridge)

Seamless connection via Jalan Syed Putra.



100M

to Tun Sambanthan Monorail Station

Direct link to the financial and business hubs in the city.











Raja Chulan

Bukit Bintang

ġ

ġ

Maharajalela Tun

EFFORTLESS METROPOLITAN LIFESTYLE

Sitting on the riverbank. Everything you need is here.

The Riv @ Riveria City is strategically mere minutes away from KL Sentral, an integrated public transportation hub with direct links to the rest of the city and the airports.

Whether you are a busy professional or a laidback millenial or anyone else, the wide spectrum of well-designed lifestyle office spaces ranging from 250 to 486 sf, will meet your needs. Designed with functional and flexible layout, and illuminated with natural lighting, the spaces will also appeal to your aesthetic sense.



Sits on the bank of River of Life



Sky Garden

Fresh Style, Modern Spaces

784 units of office suites and SOHO. Built-up ranging from 250sf to 486sf.

Experience living in the sky at The Riv @ Riveria City with sky garden to catch the city's most panoramic views, as well as recreational facilities such as swimming pool, jacuzzi, gazebo and gymnasium with unique outdoor features that triggers the senses. Other notable facilities include river walkways and full security coverage while being in The Riv @ Riveria City.

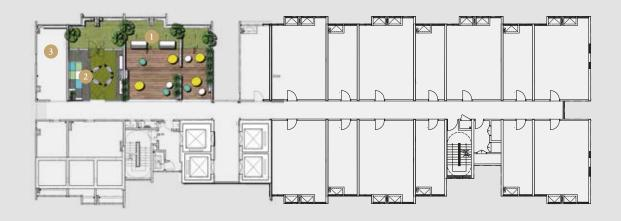


Business Lounge



Panoramic View from Sky Garden at Level 30

LEVEL 30 SKY GARDEN



LEVEL 53 FACILITIES FLOOR



LEVEL 54 FACILITIES FLOOR



- 1 Sky Garden (Double Volume)
- 2 Reading Room
- 3 Laundry Area
- 4 Changing Room with Sauna
- 5 Business Lounge

- 6 Gymnasium
- 7 Outdoor Gymnasium
- 8 Multi Purpose Hall
- 9 Staircase to Swimming Pool @ Level 54
- 10 Gazebo
- Infinity Pool with Transparent Strips (Bottom)
- 12 Jacuzzi
- 13 Sunken Lounge



FLEXIBILITY CONCEPT

OFFER FLEXIBILITY AND PRIVACY

SUITE

250 sq. ft.



Suite A 250 SQ FT

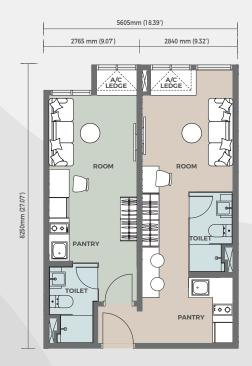
Suite A1 250 SQ FT

Suite A2 250 SQ FT

SUITE B

486 sq. ft.

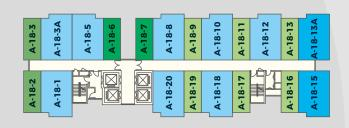
(DUAL KEY)



 Suite B
 486 SQ FT

 Suite B1
 486 SQ FT

TYPICAL STOREY PLAN





SPECIFICATION

: Reinforced Concrete Framework Structure

Wall : Concrete Wall / Masonry Wall / Glass Panel (toilet) / Dry Wall

Roof Reinforced Concrete Flat Roof

: Plaster Ceiling Ceiling

Windows : Aluminium Frame Glass Windows

: Entrance - Fire Rated Door Doors Others

: Quality Locksets Ironmongery

: Internal Wall Wall Finishes - Emulsion Paint

External Wall - Weather Paint

Toilet - Tiles

Floor Finishes : Office / Toilet - Vinyl / Tiles

> Air Cond Ledge - Cement Render

Sanitary Installation	: Items	Type A / A1 / A2	Type B / B1
	Water Closet		2
	Wash Basin		2
	Toilet Roll Holder		2
	Shower Head		2
	Тар		2
	Pantry Sink and Tap		2

- Timber Flush Door / Glass Door

Electrical Installation	: Items	Type A / A1 / A2	Type B / B1
	Electrical Distribution Board		
	Lighting Point		8
	Ceiling Fan Point c/w Fan Hook		2
	15A Socket Outlet Point		2
	Water Heater Point		2
	13A Switch Socket Outlet	5	10
	Air Cond Point		2
	Fiber Wall Socket Outlet		2

SAFEGUARDING YOUR Peace-of-Mind

Have a peace of mind at The Riv's suites with a safe and secure environment through the controlled entry using card access, multi-tiered security system and 24/7 guard service and patrols.







MULTI-TIER SECURITY SYSTEMS



MAIN ENTRANCE

- Key Access CardCCTV Surveillance



CARPARK

· CCTV Surveillance



LIFT LOBBY

- · CCTV Surveillance



LIFT ACCESS (To dedicated floor)

- · Key Access Card
- · CĆTV Surveillance



FACILITY FLOOR (Level 12, 30, 53 & 54)

· Key Access Card

LOCATION MAP PUDU KL Sent Royal Selangor Golf Club ISTANA NEGARA MONORAIL STATION LRT STATION KTM STATION Muzium Negara MRT Station Bangsar LRT Station Tun Sambanthan MSU Learning Centre Alice Smith International Monorail Station Cardiac Vascular Sentral KL Methodist College KL Brickfield Asia College KL Pantai Medical Centre **Medical Centre** 5_{km} 4_{km} 100_m 300m 500r KL Sentral Malaysia's Management & Science Mid Valley KTM Station Maharajalela Monorail Largest Transit Hub University Station Abdullah Hukum LRT Station (To Mid Valley) KL Sentral Monorail Station KL Heartcare Medicare Pavillion Centre Shopping Mall Bangsar Village Shopping Mall NU Sentral Shopping Mall Fahrenheit 88 Shopping Mall Mid Valley Megamall Plaza Lot 10 SEGI College **Shopping Mall** Mahameru International Berjaya Times Square **Medical Centre** Shopping Mall iHeal Medical Centre Bukit Bintang Plaza Sungei Wang Plaza

A joint development by











